





Connected lighting Outdoor

IntelligentCity - an intelligent approach



IntelligentCity: How it works

- IntelligentCity is a total integrated solution that connects light points, controls with advanced lighting software and dedicated services
- Dynamic, intelligent and flexible to any situation
- Detailed, real-time insight into status of lighting assets
- Seamlessly balances city ambiance with sustainability and safety

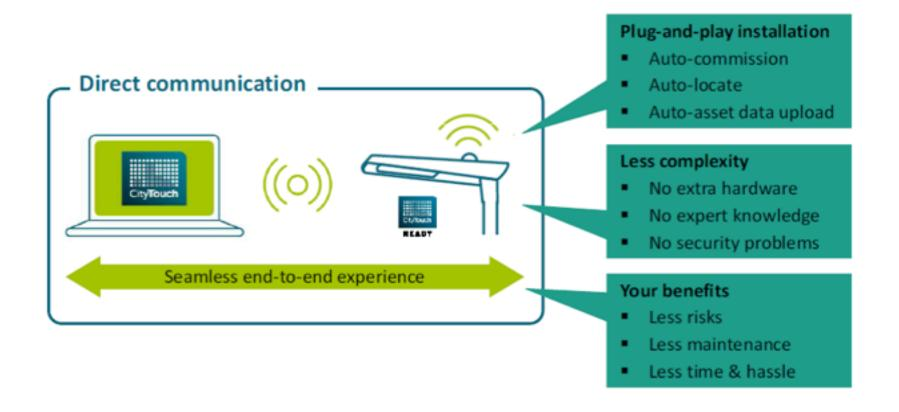






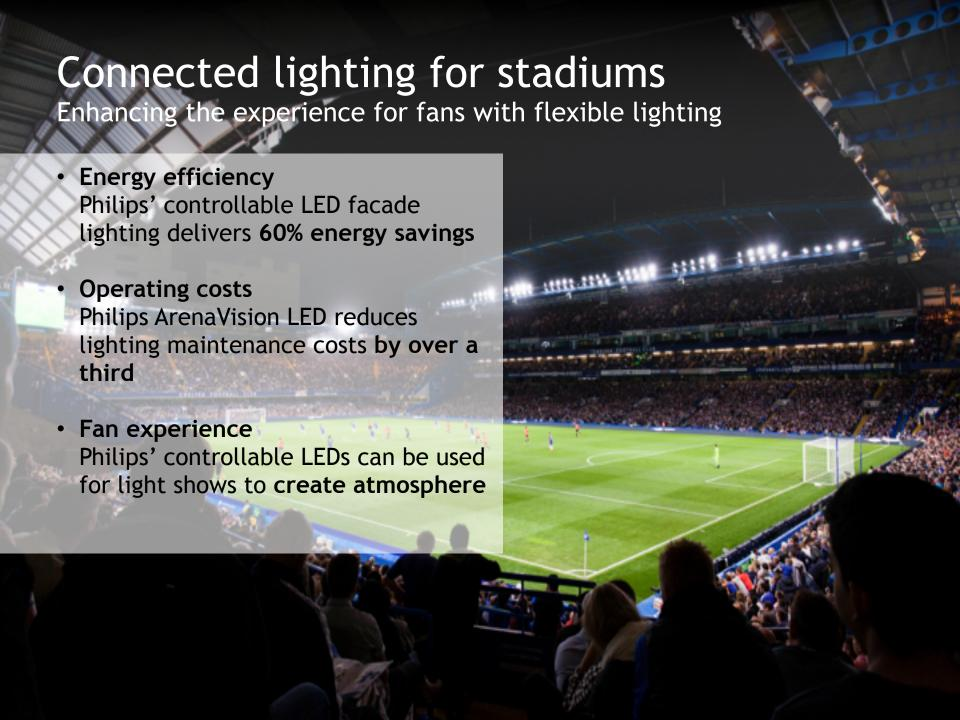
Simple and seamless direct communication

CityTouch Ready luminaires will significantly simplify and speed up your start into remote lighting management as it can be handled like traditional luminaires before.









Connected lighting Indoor solutions



Connected lighting for offices

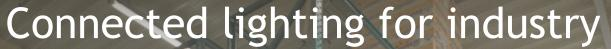
Enabling new levels of efficiency for businesses

- Energy efficiency
 Philips' connected LED lighting for offices is 80% more efficient than conventional lighting
- Efficient facility management
 Lighting system gathers data on how space is being used for more efficient facility management
- Installation costs
 Uses Power over Ethernet fixtures
 thus reducing installation costs by



Helping retailers drive sales and build customer loyalty

- Energy efficiency
 Philips GreenStore enables 35%
 energy savings using controls and 40% energy savings from LED
- Revenue enhancement
 Trial of Philips LED retail lighting showed sales of vegetables rose by 4.7%
- Enhanced experience
 Survey showed that 7 out of 10
 visitors using Philips' connected
 lighting appreciated location-based
 information delivered via light on
 smart devices

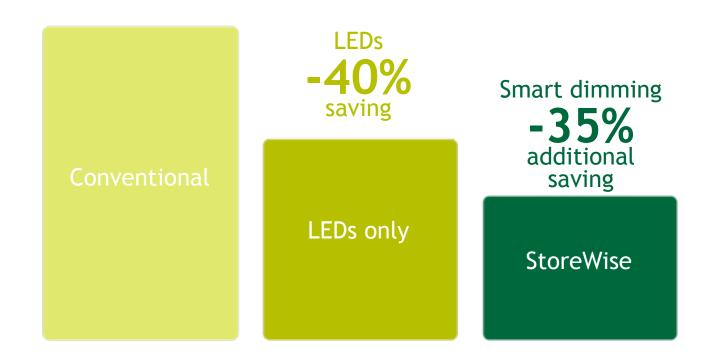


Improving efficiency and safety

- Energy efficiency
 Philips' GreenWarehouse system offers 75% energy savings over conventional lighting
- Operating costs
 Delivers 6% savings on total warehouse operating costs
- Safety
 Research shows that increasing light levels in industrial environments can reduce accidents by 52%

Saving beyond LED

StoreWise energy saving comparison chart

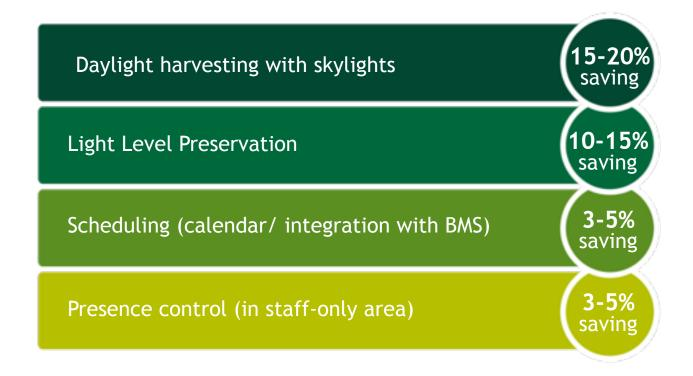




Confidential

StoreWise Smart dimming

Control scenarios





Connected lighting At home



hue bulb







Key Features

- Tuneable White & RGB retrofit LED bulb
- Light all around bulb design
- Connected by RF Zigbee LightLink
- Perfect Dimmability | Tuneable white
- Full colour control
- Software upgradeable over internet
- Spotlight versions coming in 2014

Light Source Information

- High CRI >80
- 600 lumen light output (50W equivalent) @ 4000K
- 80% energy saving
- E27 cap type
- 15,000 hours lifetime



Call to action

Promote an ambitious regulatory framework

Speed up infrastructure renovation

Reinforce compliance

Support new business models

Invest in innovation

